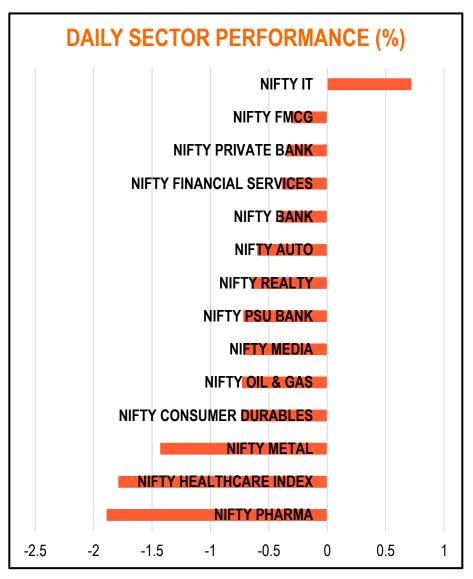


MARKET SNAPSHOT



INDIAN INDICES	LTP	CHANGE	% CHANGE
Nifty 50	24,853.40	-93.10	-0.37%
BSE Sensex 30	81,583.30	-212.85	-0.26%
Nifty Bank	55,714.15	-230.75	-0.41%
Nifty Midcap 50	16,447.40	-98.30	-0.59%
Nifty Smallcap 100	18,420.35	-128.85	-0.69%
India VIX	14.48	-0.36	-2.43%

GLOBAL MARKETS	LTP	CHANGE	% CHANGE
Dow Jones	42,215.80	-299.29	-0.70%
NASDAQ Comp.	19,521.09	-180.12	-0.91%
S&P 500	5,982.72	-50.39	-0.84%
FTSE 100	8,834.03	-41.19	-0.46%
CAC 40	7,683.73	-58.51	-0.76%
DAX	23,434.65	-264.47	-1.12%
KOSPI	2,969.74	19.44	0.66%
Nikkei 225	38,765.00	228.26	0.59%
Hang Seng	23,660.00	-320.30	-1.34%





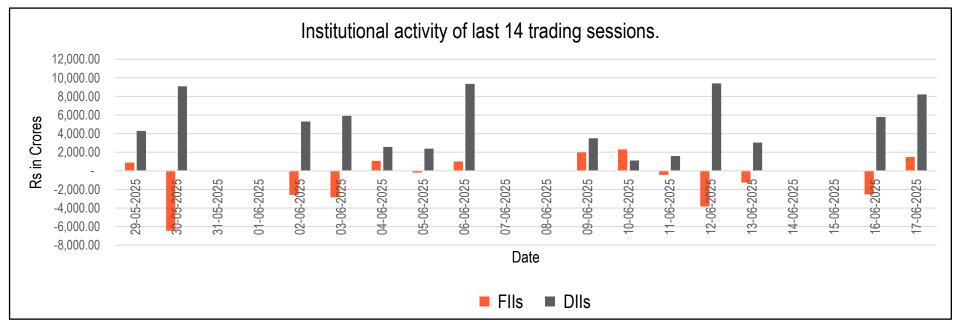


*Rs in Crores

*Da	:_	Crores
"KS	ın	Urores

Institutional Activity (Cash Segment)	17-6-2025	Month till date	Prev. month (May 2025)
Fils	1,482.77	-5,869.04	11,773.25
DIIs	8,207.19	58,138.87	67,642.34

FIIs F&O activity	17-6-2025	Month till date
Index Futures	393.87	-2799.68
Index Options	8,112.06	47,352.27
Stock Futures	-1,340.61	-10,582.39
Stock Options	3,249.86	-33,347.13







NIFTY50: 24,853.40		
Trend	Bullish	
Momentum	Sideways	
Support	24650, 24500	
Resistance	25000, 25200	

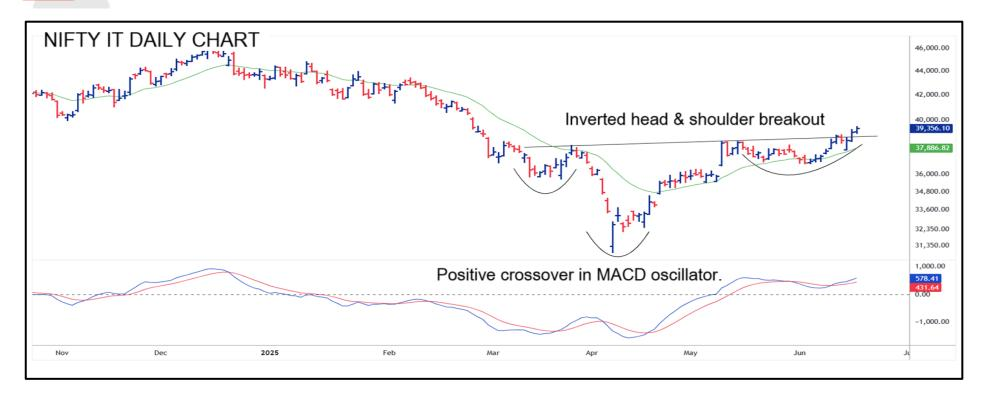
BANK NIFTY: 55,714.15		
Trend Bullish		
Momentum	Bearish	
Support	55400, 55150	
Resistance	56000, 56300	

Commentary

- Market closed on a bearish note on Tuesday as Nifty and Bank Nifty index faced a rejection from their respective resistance levels of 25000 and 56000.
- Selling was seen across all the other sectoral indices barring Nifty IT index that closed on a positive note for the third consecutive trading session. Oil prices were seen soaring as Iran-Israel conflict intensified.
- Geopolitical tensions continue to build pressure on Indian markets as we head into Wednesday's trading session. Technically, a choppy movement is expected in Nifty and Bank Nifty. We would maintain a bearish bias until prices trade below the initial resistance levels.

CHART OF THE DAY





Nifty IT Index.

Information Technology (IT) industry has played a major role in the Indian economy. In order to have a good benchmark of the Indian IT sector, Nifty IT sector index has been developed. Nifty IT provides investors and market intermediaries with an appropriate benchmark that captures the performance of the IT segment of the market in India.





NIFTY50 TOP GAINERS

SYMBOL	СМР	%CHANGE
TECHM	1722	1.66
INFY	1638	0.87
ASIANPAINT	2264	0.86
MARUTI	12598	0.54
TCS	3512	0.45

MOST ACTIVE BY VALUE

SCRIP	СМР	%CHANGE	VALUE (Rs in Lakhs)
VMM	129.9	4.04	1,33,51,96,58,286.02
MAZDOCK	3,306.00	4.44	22,55,50,46,941.00
STLTECH	111.6	12.3	16,52,47,85,594.20
BSE	2,660.00	-1.39	16,50,69,42,373.95
HAPPSTMNDS	663.95	10.37	16,45,89,54,977.77

NIFTY50 TOP LOSERS

SYMBOL	СМР	%CHANGE
ADANIENT	2485.2	-2.31
ETERNAL	246.96	-2.06
DRREDDY	1319.9	-2
TATAMOTORS	673	-1.99
SUNPHARMA	1653.1	-1.91

MOST ACTIVE BY VOLUME

SCRIP	СМР	%CHANGE	VOLUME (shares)
VMM	129.9	4.04	1,16,13,43,466
IDEA	6.61	-1.2	26,41,51,825
KBCGLOBAL	0.62	19.23	22,70,39,328
GTLINFRA	1.82	-2.15	20,35,30,727
STLTECH	111.6	12.3	14,78,06,669



TOP TRENDING MIDCAPS & SMALLCAPS



NIFTY MIDCAP 150 BULLISH

SYMBOL	СМР	%CHANGE
POWERINDIA	18654.00	6.05
CRISIL	5670.50	4.78
APARINDS	7981.50	3.17
ABCAPITAL	255.11	2.56
POLICYBZR	1950.10	2.16

NIFTY SMALLCAP 250 BULLISH

SYMBOL	СМР	%CHANGE
NUVAMA	7395.00	4.72
NAVINFLUOR	4703.40	4.21
GRSE	3173.80	3.43
GILLETTE	10430.50	2.90
BAYERCROP	5654.50	2.78

NIFTY MIDCAP 150 BEARISH

SYMBOL	СМР	%CHANGE
SONACOMS	479.95	-4.05
AUROPHARMA	1109.70	-3.12
FLUOROCHEM	3518.70	-3.10
PATANJALI	1657.80	-1.32
KALYANKJIL	514.55	-1.30

NIFTY SMALLCAP 250 BEARISH

SYMBOL	СМР	%CHANGE
GRAVITA	1679.70	-3.35
HFCL	81.91	-3.32
PPLPHARMA	195.26	-2.00
POLYMED	2158.40	-1.70
BLS	363.75	-1.33





Market info

• In the last ten years since 2015, Indian market has showed mixed cues during the month of June with Nifty50 index's average returns striking 1.21%. However, it has given a negative closing only once (in year 2022) in the last five years with an average return of 2.73%.

Stocks to watch

Abbott India.

Stocks in F&O ban list

ABFRL, BSOFT, CDSL, CHAMBLFERT, HUDCO, IREDA, MANAPPURAM, RBLBANK, TITAGARH.





Technical Research Disclaimer

Name of the Research Entity: BOB Capital Markets Limited

Registered Office Address: 1704, B Wing, Parinee Crescenzo, G Block, BKC, Bandra East, Mumbai 400051

SEBI Research Analyst Registration No: INH000000040

Brand Name: **BOBCAPS**

Trade Name: www.barodaetrade.com

CIN: **U65999MH1996GOI098009**

This document has been prepared by BOB Capital Markets Ltd. (BOBCAPS) and is intended for use only by the person or entity to which it is addressed to. This Document may contain confidential and/or privileged material and is not for any type of circulation and any review, retransmission, or any other use is strictly prohibited. This Document is subject to changes without prior notice. This document does not constitute an offer to sell or solicitation for the purchase or sale of any financial instrument or as an official confirmation of any transaction. Though disseminated to all customers who are due to receive the same, not all customers may receive this report at the same time. BOBCAPS will not treat recipients as customers by virtue of their receiving this report.

DISCLAIMER



The information contained herein is obtained from publicly available data or other sources believed to be reliable and BOBCAPS has not independently verified the accuracy and completeness of the said data and hence it should not be relied upon as such. While we would endeavour to update the information herein on reasonable basis, BOBCAPS, its subsidiaries and associated companies, their directors and employees ("BOBCAPS and affiliates") are under no obligation to update or keep the information current. Also, there may be regulatory, compliance, or other reasons that may prevent BOBCAPS and affiliates from doing so. This document is prepared for assistance only and is not intended to be and must not alone be taken as the basis for an investment decision. Recipients of this report should also be aware that past performance is not necessarily a guide to future performance and value of investments can go down as well. The user assumes the entire risk of any use made of this information. Each recipient of this document should make such investigations as it deems necessary to arrive at an independent evaluation of an investment in the securities of companies referred to in this document (including the merits and risks involved), and should consult its own advisors to determine the merits and risks of such an investment. The investment discussed or views expressed may not be suitable for all investors. We do not undertake to advise you as to any change of our views. Since this a technical research report, the views expressed herein would be valid for very short / limited time frame and could be rendered outdated based on market movements. For the same reasons, the views expressed herein may not be aligned with research views arising from study of fundamentals of the company / security. BOBCAPS does not assure continuing relevance of its views expressed herein. This report is not directed or intended for distribution to, or use by, any person or entity who is a citizen or resident of or located in any locality, state, country or other jurisdiction, where such distribution, publication, availability or use would be contrary to law, regulation or which would subject BOBCAPS and affiliates to any registration or licensing requirement within such jurisdiction. The securities described herein may or may not be eligible for sale in all jurisdictions or to certain category of investors. Persons in whose possession this document may come are required to inform themselves of and to observe such restriction. The analyst certifies that the analyst has not dealt or traded directly or indirectly in securities mentioned herein and that all of the views expressed in this document accurately reflect his or her personal views about the subject company or companies and its or their securities. The analyst further certifies that neither he or its associates or his relatives has any direct or indirect financial interest nor have actual or beneficial ownership of 1% or more in the securities of the company at the end of the month immediately preceding the date of publication of the research report nor have any material conflict of interest nor has served as officer. director or employee or engaged in market making activity of the company. Further, the analyst has also not been a part of the team which has managed or co-managed the public offerings of the company and no part of the analyst's compensation was, is or will be, directly or indirectly related to specific recommendations or views expressed in this document. BOBCAPS or its associates or analysts have not received any compensation for investment banking, merchant banking, brokerage services or any compensation or other benefits from the subject company or from third party in the past twelve months in connection with the research report. Either BOBCAPS or its affiliates or its directors or employees / representatives / clients or their relatives may have position(s), make market, act as principal or engage in transactions of purchase or sell of securities, from time to time or may be materially interested in any of the securities or related securities referred to in this report. BOBCAPS may from time to time solicit from, or perform investment banking, or other services for, any company mentioned herein. Without limiting any of the foregoing, in no event shall BOBCAPS, any of its affiliates or any third party involved in, or related to, computing or compiling the information have any liability for any damages of any kind. Please refer the Risk Disclosure Document issued by SEBI and go through the Rights and Obligations and Do's and Don't's issued by Stock Exchanges and Depositories before trading on the Stock Exchanges. For commodities derivatives please note that Commodities Derivatives are highly leveraged instruments and their prices may be dramatically influenced by factors such as prices of underlying, government policies, international market prices, international political situations and other macro-economic factors. Before investing in the asset class consider your investment objectives, level of experience and risk appetite carefully. The research recommendations shall not imply any assured / guaranteed returns or any minimum returns and there may be risk of loss of capital.

Standard Warnings:

"Investment in securities market are subject to market risks. Read all the related documents carefully before investing."

"Registration granted by SEBI, and certification from NISM in no way guarantee performance of the intermediary or provide any assurance of returns to investors." For any complaints email at investorgrievance@bobcaps.in.