# INDIA ECONOMICS

### TRADE

## Exports recover, imports falter

India registered a trade surplus of US\$ 0.8bn in Jun'20, a first in 18-years versus a deficit of US\$ 3.1bn in May'20 as exports recovered. Imports fell by 47.6% on the back of lower oil and gold imports. Notably, non-oil-non-goldimports fell by 41.4% in Jun'20. This is attributable to weak domestic demand. We expect imports to pick-up in H2 as economic activity revives. Large FDI inflows should make up for the loss in services receipts and FII outflows. Hence INR is likely to remain in the range of 74-76/\$ in FY21.

**Exports recovering slowly:** India's exports contracted by 12.4% in Jun'20 versus a decline of 36.2% in May'20. Sharp turnaround was seen in exports of chemicals (19.1% increase versus 12.7% decline in May'20) and agri products (8.4% increase versus 12.4% drop in May'20). Apart from this, moderation was seen in pace of contraction for engineering goods (7.5% versus 24.2% in May'20) and textiles (23.4% versus 58.7%). In Q1FY21, exports recorded a decline of 37% from a drop of 13% in Q4FY20. With global demand gradually improving, exports will show further recovery in the coming months.

**Imports decelerate:** Imports continued to show steep decline of 47.6% compared with 51.1% in May'20. Oil and gold imports fell by 55.3% and 77.4% in Jun'20 compared with a decline of 72.3% and 98.4% respectively in May'20. However, non-oil-non-gold-imports saw a steeper decline of 41.4% in Jun'20 versus 36.4% in May'20. This was led by 42.1% decline in imports of capital goods (33.6% in May'20). Imports of pearls and precious stones fell by 70% and that of electronics by 34.1%. However, imports of vegetable oils (8.5%) and agriculture products (1.2%) increased.

**First trade surplus in 18-years:** India registered its highest ever trade surplus in at US\$ 0.8bn in Jun'20 versus a deficit of US\$ 3.1bn in May'20. In Q1FY21, trade deficit has narrowed to US\$ 9.1bn compared with US\$ 48.5bn in Q1FY20 as imports have contracted at a much faster pace because of India's lockdown. India's non-oil import demand is likely to remain muted as COVID-19 related local shutdowns will impact incomes and demand. Further, while oil prices on an average are lower than last year. In addition, robust FDI inflows will help make up for declining services exports (decline of 9.6% in Apr-May'20) and FII outflows (US\$ 455mn during FYTD). Hence, INR is likely to remain range bound in the near-term.



### 15 July 2020

Sameer Narang Aditi Gupta | Sonal Badhan chief.economist@bankofbaroda.com

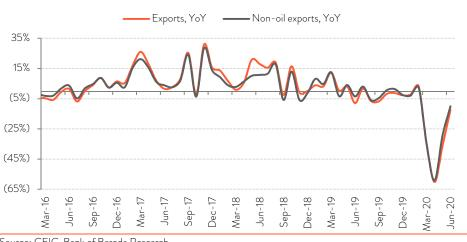
#### **KEY HIGHLIGHTS**

- Exports contract by 12.4% in Jun'20 versus 36.2% in May'20.
- Imports also decline by 47.6% compared with 51.1%in May'20.
- Trade surplus recorded in Jun'20 for the first time since CY02 at US\$ 0.8bn versus US\$ 3.1bn deficit in May'20.



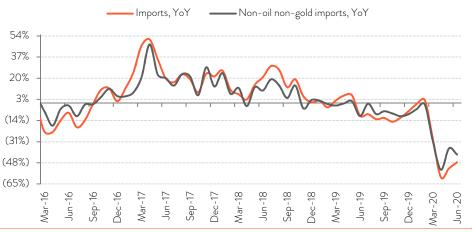


#### FIG 1 - EXPORTS RECOVER FURTHER IN JUN'20

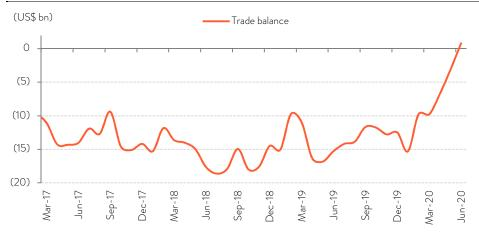


Source: CEIC, Bank of Baroda Research

#### FIG 2 - IMPORT GROWTH REMAINS WEAK IN JUN'20



Source: CEIC, Bank of Baroda Research



#### FIG 3 - TRADE SURPLUS A FIRST IN 18 YEARS

Source: CEIC, Bank of Baroda Research



# Disclaimer

The views expressed in this research note are personal views of the author(s) and do not necessarily reflect the views of Bank of Baroda. Nothing contained in this publication shall constitute or be deemed to constitute an offer to sell/ purchase or as an invitation or solicitation to do so for any securities of any entity. Bank of Baroda and/ or its Affiliates and its subsidiaries make no representation as to the accuracy; completeness or reliability of any information contained herein or otherwise provided and hereby disclaim any liability with regard to the same. Bank of Baroda Group or its officers, employees, personnel, directors may be associated in a commercial or personal capacity or may have a commercial interest including as proprietary traders in or with the securities and/ or companies or issues or matters as contained in this publication and such commercial capacity or interest whether or not differing with or conflicting with this publication, shall not make or render Bank of Baroda Group liable in any manner whatsoever & Bank of Baroda Group or any of its officers, employees, personnel, directors shall not be liable for any loss, damage, liability whatsoever for any direct or indirect loss arising from the use or access of any information that may be displayed in this publication from time to time.

Visit us at www.bankofbaroda.in



For further details about this publication, please contact:

**Economics Research Department** 

Bank of Baroda chief.economist@bankofbaroda.com